PANTHEO 2023 ANNUAL CONGRESS

In conjunction with the Midland Ophthalmological Society UK

Under the auspices of the Cyprus Ophthalmological Society and the University of Nicosia Medical School

22-23
APR
AMATHUS BEACH
HOTEL, LIMASSOL,
CYPRUS



Final Program



Dear friends and colleagues,

With Covid 19 still fresh in our memories it is exciting to once again be organising this year's Pantheo, face-to-face meeting.

It is hard to believe that another year has gone by so quickly. We all face new challenges, new conflicts affecting our daily lives but we still seem to go on relentlessly with the task at hand, which is none other than to provide the best possible care for our patients and endeavour to keep up with new developments.

It is with this in mind that we continue to run this meeting and invite you all to join us for a weekend of updates and debates on a wide-range of subjects in our specialty. One of the most expressed, popular aspects, of our meeting is the variability of the subject matter covered.

This meeting that has for many years been the highlight of our organisation's calendar and it is a source of pride for us when previous participants view it in the same light.

We welcome you therefore to this year's meeting and look forward to another fruitful interaction. We will once again share our knowledge, exchange our ideas, and enjoy each other's company in a relaxed social program.

We thank you for attending and our special thanks to all our speakers without whom this meeting would not be possible.

Theo Potamitis
Pantheo Director

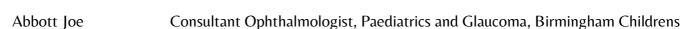
Katia Papastavrou Meeting Organiser











Hospital, UK

Aristodemou Petros Consultant Ophthalmologist, Vitreoretinal Surgeon, Limassol, Cyprus

Ball James Consultant Ophthalmologist, Leeds, UK

Cicatricis Peter Consultant Ophthalmologist, Vitreoretinal Surgeon, Nicosia, Cyprus

Downes Susan Professor of Ophthalmology, University of Oxford, Consultant Ophthalmologist,

Medical Retina, Oxford, UK

Eisenack Johannes P Consultant Paediatric Ophthalmologist, Klinik Hirslanden, Zurich, Switzerland

Fielder Alistair Professor Emmeritus of Ophthalmology, City University, London, UK

Hepschke Jenny Consultant Ophthalmologist, Birmingham, UK

Koukkoulli Antigoni Consultant Ophthalmologist, Oculoplastics and Neuro ophthalmology, Pantheo

Eye Center, Cyprus

Kyprianou loannis Consultant Ophthalmologist, Oculoplastics and Orbits, Cyprus

Lett Kim Son Consultant Ophthalmologist, Vitreoretinal Surgeon, Birmingham, UK

Palos Michalis Consultant Ophthalmologist, Cornea specialist, Pantheo Eye Center, Cyprus

Papastavrou Katia Consultant Ophthalmologist, Glaucoma specialist, Pantheo Eye Center, Cyprus

Parulekar Manoj Consultant Paediatric Ophthalmologist, Birmingham and Oxford, UK

Paulo Danilo Consultant Ophthalmologist, Glaucoma Specialist, Birmingham, UK

Pesztenlehrer Consultant Ophthalmologist, Cataract and refractive, Vitreoretinal Surgeon,

Norbert Győr, Hungary

Phylactou Maria Consultant Ophthalmologist, Cornea and Cataract Specialist, Moorfields, UK

Potamitis Theodoros Consultant Ophthalmologist, Vitreoretinal Surgeon, Pantheo Eye Center, Cyprus

Shahid Humma Consultant Ophthalmologist, Glaucoma Specialist, Cambridge, UK

Sharma Ash Consultant Ophthalmologist, Vitreoretinal surgeon, Birmingham, UK

Sharma Tarun Consultant Ophthalmologist, Glaucoma Specialist, Worcester, UK

Syrimi Marina Consultant Paediatric Ophthalmologist, Cyprus

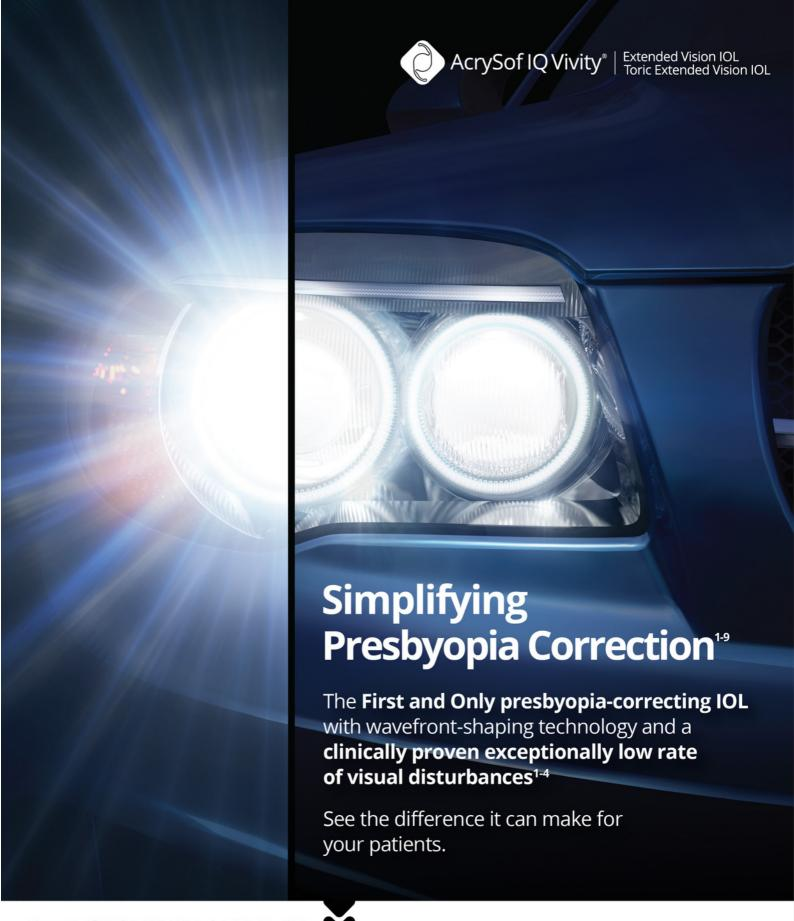
Taylor Robert Consultant Paediatric Ophthalmologist, York, UK

Tsaloumas Maria Consultant Ophthalmologist, Birmingham, UK

Tsierkezou Loukiana Consultant Ophthalmologist, Uveitis specialist, Pantheo Eye Center, Cyprus

Yiangou Andreas Consultant Neurologist, Birmingham, UK





References: 1. AcrySof® 1Q Vivity® Extended Vision IOL Directions for Use. 2. Alcon Data on File, US Patent 9968440 B2, May 15, 2018. 3. Alcon Data on File, TDOC-0055575. 09 Apr 2019. 4. Alcon Data on File, TDOC-0055576. 18-Jun-2019. 6. Ligabue E, et al. ACRYSOF IQ VIVITY: Natural vision at a range of distances provided by a novel optical technology. Cataract & Refractive Surgery Today. April 2020 / 7. Alcon Data on file. AD2062-REP-043696, Optical Evaluations of Alcon Vivity®, Symfony*, Zeiss* AT LARA* AT LISA IOLS. Feb 2020. 8. Lawless M. Insight news. "An IOL to change the cataract surgery paradigm?" Accessed Date 17.07.2020. 9. Ike K. Ahmed, et al. The Vivity Extended Depth of Focus IOL: Our Clinical Experience. Cataract & Refractive Surgery Today. February 2021//

Please refer to product direction for use for complete list of indications, contraindications and warnings.







PANTHEO

PROGRAM

8:30 WELCOMING ADDRESS

Theodoros Potamitis, Director of Pantheo Eye Center Andreas Kontos, President of the Cyprus Ophthalmological Society Nicos Nicolaides, Mayor of Limassol Petros Agathangelou, President of Cyprus Medical Association

9:15 Medical Retina / Uveitis

Inherited retinal degeneration or not?
Susan Downes, Professor of Ophthalmology, University of Oxford, UK

Diagnostic approach of the uveitis patient Loukiana Tsierkezou, Consultant Ophthalmologist, Pantheo Eye Center, Cyprus

10:20 UNIVERSITY OF NICOSIA MEDICAL SCHOOL KEYNOTE LECTURE

Introduction by Aleksandar Jovanovic, Professor of Clinical Pharmacology and Therapeutics and Head of the Department of Basic and Clinical Sciences at the University of Nicosia Medical School

Guest Speaker: Johannes P. Eisenack, MD, F.E.B.O University of Nicosia Medical School Ophthalmology Lead Klinik Hirslanden, Zurich, Switzerland

Title: Childhood myopia: Let's not be short-sighted about it!



11:00 COFFEE BREAK

11:30 Paediatric Ophthalmology

Saturday night fever! Marina Syrimi, Consultant Ophthalmologist, Cyprus

Paediatric Ocular Trauma Joe Abbott, Consultant Ophthalmologist, Birmingham, UK

Adult esotropia. A subject for everyone Robert Taylor, Consultant Ophthalmologist, York, UK

ROP: now what?

Alistair Fielder, Professor Emmeritus of Ophthalmology, City University, London, UK




Pantheo/ MOS congress 2023



ΕΠΙΛΕΞΤΕ ΘΕΡΑΠΕΙΑ ΜΕ **ПРООПТІКН**

Άμεσα, σημαντικά οπτικά οφέλη, με διάρκεια στα 2 έτη, με το δοσολογικό σχήμα **"Θεραπεία & Επέκταση"**1



DALIANO(SA), M. etal. Adv (Per (Sudicultur), 1903)





Κάμοχος της Άδενας Κυκλοφορίας: Baver AG 51368, Leverkusen, Espagoio. Τοπικός αντ. πρόσωπος του Κατόχου Άδειος Κυκλοισορίας στην Ελλάδα: Baver EAAdic ABEE, 20000018, 20, 15125 Μιαρούοι

Τοπικός αντ. πρόσωπος του Κατόχου Άδειος Κυκλοισορίας συ τν Κύπρος Novagem ...d. Tηλ: (357 22483858

Τμήμα Ιατρικής Πληροφόρησης T - i: +30 210 6187742 Φαξ: 130 210 6187522 Email: medinfo.gr.cy@bayer.com

Χορηγείται με ιστρική συντανή

Βοηθήστε να γίνουν τα φάρμακα πιο ασφαλή και Αναφέρετε ΟΛΕΣ της ανεπιθύμητες ενέργειες για ΟΛΑ τα φάρμακα Συμπληρώναντας την «ΚΙΤΡΙΝΗ ΚΑΡΤΑ»

Για την Περίληψη Χαρακτηριστικών Προϊόντος οαρώστε μον νωδικό QR



Για περισσότερες πληροφορίες απευθυνθείτε στην εταιρεία Bayer Hellas.



Pantheo/ MOS congress 2023

12:45 PANTHEO FOUNDATION KEYNOTE LECTURE

Introduction by Theodoros Potamitis, Consultant Ophthalmologist, Vitreoretinal Surgeon, Associate Professor of University of Nicosia Medical School



Guest Speaker: Manoj Parulekar,

Consultant Paediatric Ophthalmologist, Birmingham Children's Hospital, Oxford University Hospital NHS Trust, UK

Title: Saving lives and vision- the retinoblastoma story

13:30 LUNCH BREAK

15:00 Surgical retina

Ocular trauma management Theodoros Potamitis, Consultant Ophthalmologist, Pantheo Eye Center, Cyprus

Paediatric VR case presentations Ash Sharma, Consultant Ophthalmologist, Birmingham, UK

Cornea

Ocular cicatricial pemphigoid

Michalis Palos, Consultant Ophthalmologist, Pantheo Eye Center, Cyprus

Keratoconus: An update on current management options Maria Phylactou, Moorfields Eye Hospital, London, UK

Neuro ophthalmology / Orbits

Taming the scary orbit

Yiannis Kyprianou, Consultant Ophthalmologist, Cyprus

Pupils revisited

Antigoni Koukkoulli, Consultant Ophthalmologist, Pantheo Eye Center, Cyprus

Idiopathic intracranial hypertension: an update

Andreas Yiangou, Consultant Neurologist, Birmingham, UK



20:00 GALA DINNER

Location: Levanta Event House, Agiou Andreou 244, Limassol 3730



ARGOS® Biometer with Image Guidance by Alcon

Smart solution for cataract surgery planning.

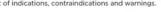
Launch Event

con

SEE BRILLIANTLY

©2021 Alcon Inc. 04/21 EMEA-ARB-2000028 ALC-MD-ARG-058-AG-202503

References:
1.ARGOS User Manual
Please refer to relevant product Operator manual for complete for complete list of indications, contraindications and warnings.



SUNDAY 23 APRIL





9:15 Glaucoma

GATT -Gonioscopy-Assisted Transluminal Trabeculotomy Jenny Hepschke, Consultant Ophthalmologist, Birmingham, UK

Minimally invasive glaucoma surgery (MIGS): experience and preference Tarun Sharma, Consultant Ophthalmologist, Worcester, UK

Cataract surgery in pseudoexfoliation glaucoma Humma Shahid, Consultant Ophthalmologist, Cambridge, UK

OCT in glaucoma diagnosis and progression Katia Papastavrou, Consultant Ophthalmologist, Pantheo Eye Center, Cyprus

Interfaces between glaucoma and neuro-ophthalmology Danilo Paulo, Consultant Ophthalmologist, Birmingham, UK

10:45 COFFEE BREAK

11:15 Cataract and refractive surgery

A new metric for measuring and comparing objective clinical benefit for cataract refractive outcomes Petros Aristodemou, Consultant Ophthalmologist, Cyprus

ALCON SATELLITE SYMPOSIUM



Guest Speaker: Norbert Pesztenlehrer Consultant Ophthalmologist, Petz Aladár County Teaching Hospital, Győr, Hungary

Title: Three strengths of ARGOS: Biometry – Vision Planner – Connectivity

Customised surgical presbyopia correction James Ball, Consultant Ophthalmologist, UK

One hand job? The efficacy of single-handed cataract surgery Peter Cikatricis, Consultant Ophthalmologist, Cyprus

Yamane scleral fixation technique - tips and traps Son Lett, Consultant Ophthalmologist, Birmingham, UK



13:30 LUNCH BREAK





VSONLUX PLUS ΟΦΘΑΛΜΙΚΕΣ ΣΤΑΓΟΝΕΣ

Ολοκληρωμένη λύση για την ΟΦΘΑΛΜΙΚΗ ΕΝΥΔΑΤΩΣΗ

Για ταχεία ανακούφιση από τη βαριά ξηροφθαλμία, με μακράς διαρκείας αποτελέσματα επιλέξτε το ενυδατικό οφθαλμικό διάλυμα ανάπλασης VISIONLUX®PLUS με Υαλουρονικό Νάτριο 0,3%, P-PLUS™ και βιταμίνη Β12.

- Σταθεροποιεί το δακρυϊκό υμένιο
- Βελτιώνει την ποιότητα όρασης
- Βοηθά στη διατήρηση μιας υγιούς οφθαλμικής επιφάνειας
- Περιέχει ένα μοναδικό, ασφαλές και βιοσυμβατό σύστημα συντηρητικών
- Είναι συμβατό με όλους τους τύπους φακών επαφής

Αφού ανοιχθεί το φιαλίδιο, το διάλυμα πρέπει να χρησιμοποιηθεί εντός 90 ημερών







ΔΙΑΤΙΘΕΤΑΙ ΣΕ ΟΛΑ ΤΑ ΦΑΡΜΑΚΕΙΑ





15:00 Beyond Ophthalmology

"80 is the new 60": The socioeconomic impact of the aging population Marie Tsaloumas, Consultant Ophthalmologist, Birmingham, UK

Medicolegal aspects of complications, consent and candour Ash Sharma, Consultant Ophthalmologist, Birmingham, UK

THE ALISTAIR FIELDER PRIZE IN OPHTHALMOLOGY

This is a two part rapid fire presentation session, one for medical students and one for trainees in Ophthalmology. A prize will be given to the best presentation to each session as well as a poster prize. The prize is dedicated to Professor Alistair Fielder who has been an inspiration in medical teaching for all of us.

Judging Committee

Alistair Fielder Maria Tsaloumas Ash Sharma

15:30 Introduction by Professor Alistair Fielder

15:45 Presentations by trainees in Ophthalmology

Impact of Pandemic on glaucoma care Ojasvi Sharma, Worcester, UK

Acute Retinal Necrosis Athena Lazaridou, Thessaloniki, Greece

A Datasheet for the INSIGHT University Hospitals Birmingham Retinal Vein Occlusion data set Edward Bilton, Birmingham, UK

A "hard landing" Anastasia Neocleous, Cyprus

Moles score: a challenging case

Demetris Kola, Cyprus,











συμπτωμάτων που σχετίζονται με οίδημα του κερατοειδούς

Υπερτονικό διάλυμα για την ανακούφιση των Το προσυμά το προσυμά





- Βελτιώνει τη λίπανση του ματιού
- 🗹 Διατηρεί φυσιολογικό το πάχος του κερατοειδούς
- Ζωρίς συντηρητικά







SUNDAY 23 APRIL 2023



ALISTAIR FIELDER PRIZE IN OPHTHALMOLOGY

16:30 Medical Students Case reports

Choroidal Haemangioma Management During a Global Pandemic: Lessons Learned Christopher Quelch, Eden Rabin

Glaucoma and optic nerve compression: A case of dual pathology missed Khaled Qutteneih, Yusuf Al Aradi

Losing Sight, Gaining Vision: A Rare Case of Non-Arteritic Anterior Ischemic Optic Neuropathy Lilian Zevlaris, Ololade Tijani

Post-Viral Mydriasis and Ophthalmoplegia Karthikayini Gomathinayagam, Michael Andrew Horley

Beauty and the Beam: Laser accidents and eye safety in cosmetic procedures Opemiposi Adenuga, Abdul-Adl Bolaji

Unusual aggressive facial-orbital tumour and the role of hyperbaric oxygen Sonia Kafkalia, Valeria Antoniou

A Journey Through the Eye of the Storm: Glaucoma in Sturge Weber Syndrome Daniel Ireland, Bilal Khan

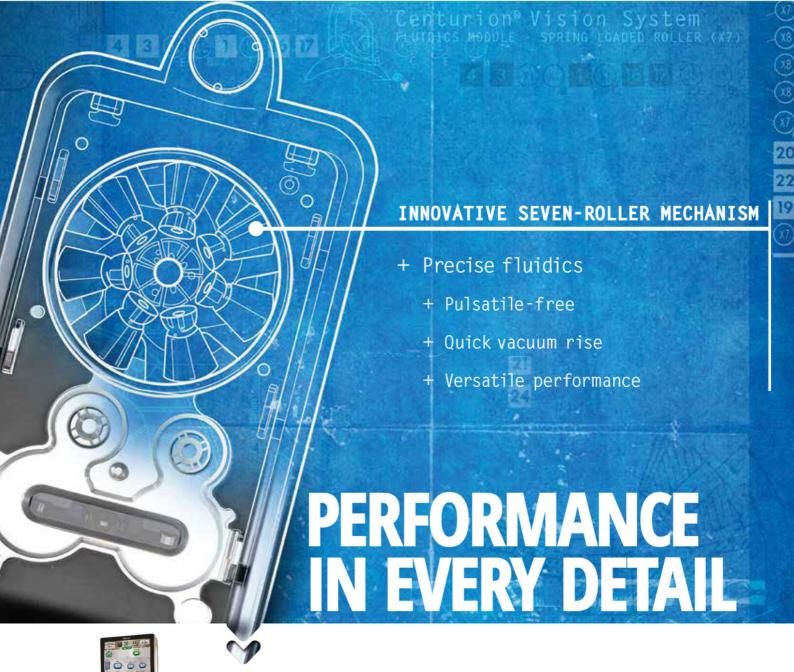
17:45 Winners announcement

18:00 Closure









Superior chamber stability through superior engineering.^{†,1,2} That's the Centurion® Effect.

Active Fluidics™ Technology

- · Helps to Maintain Chamber Stability: Detects and compensates to help provide superior chamber stability³ compared to INFINITI®2
- Less Surge: Less surge at any tested vacuum level^{3,4}
- More Consistent IOP⁴: Up to 80% less surge area^{3,4}

Contact your Alcon representative to schedule a demonstration and experience the Centurion® Effect for yourself.

For more information, please refer to the Centurion® Vision System User Manual

[†]As compared to the INFINITI® Vision System, bottle gravity system.

1. Lorente R, Fanney D, Injev V, Sharif-Kashani P. Quantification of occlusion break surge in peristaltic-based phacoemulsification systems. ASCRS-ASOA Symposium and Congress; April 25-29, 2014; Boston, USA. 2. Nicoli M, Miller K, Dimalanta R, Loke D; Jules Stein Eye Institute, UCLA. IOP Stability Measurement and Comparison Between Gravity-Fed and Actively Controlled Phacoemulsification Systems. 2014. 3. Sharif-Kashani P, Fanney D, Injev V. Comparison of occlusion break responses and vacuum rise times of phacoemulsification systems. BMC Ophtholmol. 2014;14:96. 4. Alcon data on file. Concept drawing. September 2015. Advancing





KEYNOTE SPEAKERS BIOGRAPHIES

UNIVERSITY OF NICOSIA MEDICAL SCHOOL KEYNOTE LECTURE

Guest Speaker: Johannes P. Eisenack, MD, F.E.B.O

University of Nicosia Medical School Ophthalmology Lead Klinik Hirslanden, Zurich, Switzerland



Dr Johannes P. Eisenack is the Ophthalmology Lead of the University of Nicosia Medical School at Klinik Hirslanden, Zurich, which is part of Hirslanden Group, the largest medical network in Switzerland, which comprises 17 hospitals, more than 100 competence centres and over 2,000 doctors. Dr Eisenack graduated with a Doctor of Medicine (MD) in 2006 from the University of Homburg/Saar in Germany, and was trained in various countries, including Sweden and the USA. His research interests lie in the field of retina diseases.

Johannes founded the Bellevue Eye Clinic in Zurich, Switzerland, in 2019, following his passion in children's ophthalmology. He was the head of the department of paediatric ophthalmology, strabology and neuro-ophthalmology at the Eye Clinic City-Hospital of Zurich (Triemli-Spital), from 2015 to 2020. Before that, he was a Leading Consultant for paediatric ophthalmology, strabismus, neuro-ophthalmology and neonatology at the University Hospital and Children's University Hospital, Zurich.

Throughout his career, Dr Eisenack has published in numerous scientific journals and textbooks. He has extensive experience as a lecturer and a keynote speaker, and he is a member of several professional associations, including being a Fellow of the European Board of Ophthalmology (FEBO) since 2012. Johannes is currently training his 2 1/2 years old son how to ski, and his newborn baby how to swim. As a dedicated father and husband, he cherishes the time he spends with his family.

PANTHEO FOUNDATION KEYNOTE LECTURE

Guest Speaker: Manoj Parulekar, MS FRCS (Ophth) ED, FRCOphth, DNB

Consultant Paediatric Ophthalmologist, Birmingham Children's Hospital and Oxford University Hospital NHS Trust, UK



Mr Parulekar is a consultant ophthalmologist at the Birmingham Women's and Children's Hospital, and the Oxford University Hospital NHS Trust.

He graduated in medicine from Mumbai, India and trained in Oxford and Toronto. His clinical and academic practice includes most aspects of paediatric eye disorders, and adult squint surgery. Manoj and his colleagues provide a national service for paediatric ocular oncology serving UK and Ireland. He runs an active fellowship programme training UK and overseas fellows, and is less than full time training lead for West Midlands deanery.

Mr Parulekar is a trustee of Sightsavers International, a vision related charity working in developing countries, trustee and treasurer of the Oxford Ophthalmological Congress, and Joint Honorary Secretary of the Royal College of Ophthalmologists.

Mr Parulekar is actively involved in overseas projects through Sightsavers, and the Vision 2020 links programme in India and Africa. He has an active clinical academic practice with over 10 grants and 65 peer reviewed publications. He has contributed over 20 book chapters and has co-authored a textbook "Lecture Notes in Ophthalmology". He was awarded a silver national excellence award for his contribution to the NHS.

In his spare time, Manoj enjoys gardening, reading, and is currently writing a book on left handedness (he is ambidextrous).





SPONSORS

Thank you to our Pantheo Annual Congress 2023 Sponsors

GOLD





BRONZE













